

SUMMER BREAK FROM 23rd MAY TO 3rd JULY SCHOOL WILL REOPEN ON 4th JULY 2022

FOR THE PARENTS

Holidays are always a welcome break from the normal routine and we all look forward to them. It gives us the opportunity to pursue all those activities that we enjoy but never found enough time to indulge in. When used appropriately, home activities can reinforce what has been learned in school, contribute to the development of children, cultivate a healthy disposition towards learning and most importantly, maintain continuation of home assignments with your child.

GUIDELINES FOR PARENTS


- Holiday assignment should be done under parental guidance and not by the parents.
- The child should have a fixed time daily for doing assignments.



- · Before colouring, guide him/her to colour in the required direction.
- 'Reading books is fun'. Inculcate the habit of reading picture books in your child. Take turns and make it a family ritual to read stories to each other.
- Nurture your child's interest, be it art, music, dance or anything.
- Train your child to become independent in his daily chores.
- Indulge with the child, to converse in English to enhance their speaking skills.
- Encourage the child to eat healthy food and drink lots of water to stay hydrated during summers.
- To inculcate originality, creativity, develop interest in learning and to keep the child engaged in scorching heat of summers, we bring you a series of constructive and enjoyable activities that will surely enhance the learning process.
- Learn to be self- dependent: Try wearing clothes and shoes on your own.
 Remember to brush yourteeth on time. Make your own bed and help your parents in small tasks.

FUN ACTIVITIES

- Make a house using waste/old material.
- Germinate gram seeds at home.
- Making of an animal mask.
- Little chef: What's better than a glass of mojito in hot summers? Makemint mojito and enjoy it with your family.




- Place the sugar, mint and lime juice in a glass and crush the mint leaves to release their flavour.
- Top with cold Limca and garnish it with some more mint.
- Your refreshing mint mojito is ready!

English:- Tear and pasting activity

Take a photostate of Jinka Deer and paste it
on A-3 size sheet and tear and paste paper in
it

Jinka Deer



Please note: The worksheets given below can be set in a separate holiday homework notebook or the printouts of the same can be taken. The notebook has to be submitted for assessment of holiday homework after the vacations.

ENGLISH - Learn lesson 5 (let's find out) of MCB.

Learn poem A Fish and A little seed

Practice The Alphabet and naming words.

Do practice of one page handwriting daily.

हिंदी - सुनहरी धूप पाठ 1,2,3,4 तथा 5 पढ़ें तथा मात्रा का अभ्यास करें ।

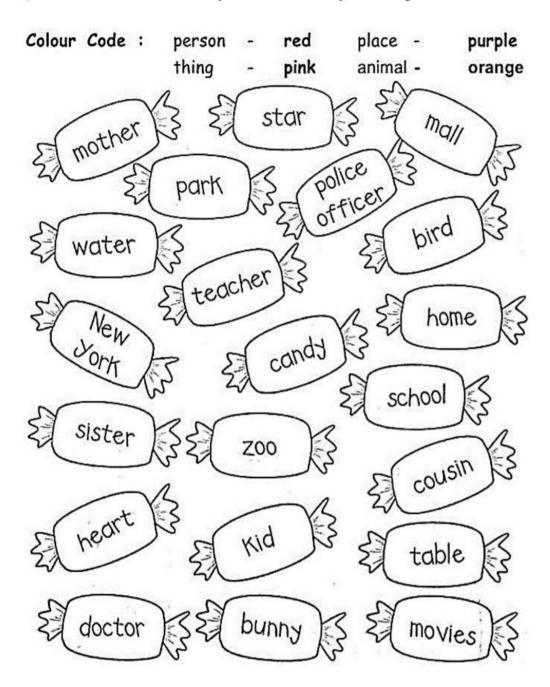
रोज़ एक पेज सुलेख लिखें।

MATHS - Learn and write Tables 0 to 2, No.Names 1 to 20, counting from 1 to 150

Complete chapter 2 in book.

ENGLISH WORK SHEET

Q. Read the nouns on the candy. Colour the candyaccording to the colour code.



MATHS WORKSHEET

Write number: (before, between, after)

Before
____8
____17
____12
____12
____1
____20
____44
____65

Between

| ____3
| 20____22
| 8____10
| 14____16
| 31____33
| 19____21
| 11____13

After 13____ 29___ 34 17____ 42____ 39

Q. Count and write the number of things mentioned below. Colour the picture.


SA SA SA	20000000000000000000000000000000000000		
命 4	Four	23	
₽ □		2	
		\ominus	
		\$	
9 0		6	
*		0	
@		S. S.	

हिंदी कार्य पत्रिका




हिंदी कार्य पत्रिका

चित्र देख कर नाम बताये खानों में लिखे चित्रों के नाम चुनें और सही चित्र के नीचे ले जाये।



Computer

1. Activity



2. <u>Learn and write following spellings in computer notebook</u>

i) Monitor

v) Printer

ii) Keyboard

vi) Joystick

iii) Mouse

vii) Headphones

iv) Speaker

v)

G. K - Q 1.Learn good habits.

Q 2.Paste 2 pictures on uses of water.

Q 3.Paste 2 pictures on how we can save water.

Do question 2 and 3 on A-4 size sheet.

<u>Drawing</u> - Do page no. 6,9,10,11 and 13